LAMPHOLDERS FOR DISCHARGE LAMPS

A70P



Lampholder whose creepage and clearance distances allow the use in class II fixtures with pulse peak voltage up to 2,5kV,

- or with working voltage up to 300V in applications foreseen for the overvoltage category II,
- or with working voltage up to 250V in applications foreseen for the overvoltage category III,

if connected with double or triple insulated cables (ref. standard EN 60598.1).

Solid fixing steel structure, independent from the body, which allows to carry out quick and safe fixing of the lampholder. This solves the problem of the easy breaking, during the fixing process, of the existing lampholders.

- Black LCP body.
 External envelope in black LCP.
 Contacts in special silver-plated alloy.
- Glow wire 960° C
- Weight of the lampholder in standard execution (with cables L = 25 cm): 11 g.
- Instructions to fix the lampholder on structures: snap-in fixing on the support bracket inserted in the accessories presented in the following pages.



PATENTED

Lampholder: PGJ5

Rated voltage: 500 V
Rated current: 2 A
Impulse voltage: 2,5 kV
Working temperature: T 240°C

Connected cables

working temperature: T 105°÷ 250°C

In conformity to the standards: **UL 496**

CSA 22.2 N.43

Approval marks: **cURus**

• Note: recommended maximum power 20W.

Single-conductor, flexible cables connected to the lampholder:

Insulation	T in °C	Conduct.	Available voltages and AWG				
			300V	600V	18AWG		
Silicone Single insulation	200	CuSn		•	•		
PTFE Single insulation	250	CuNi		•	•		
PTFE+PFA Double insulation	250	CuNi		•	•		

Attention: in the end product the cables connected to this lampholder should not be accessible during the normal replacement operations of the lamp (if accessible a cord-grip device should be provided).









2004

∞ (€

PATENTED

Lampholder: PGJ5

Rated voltage: 500 V
Impulse voltage: 2,5 kV
Rated current: 2 A
Working temperature: T 260°C

Connected cables


working temperature: T 105°÷ 250°C

Overvoltage category: III

Protection degree (IP): IP20
In conformity to the standards: EN 60838-1

In conformity to the requirements

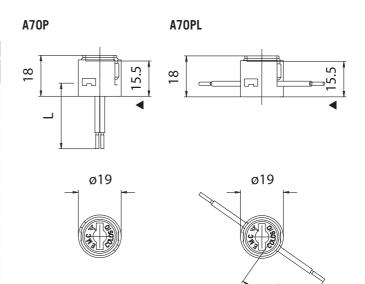
of the directive: 2014/35/EU
Approval marks: CQC



• Note: recommended maximum power 20W.

Single-conductor, flexible connecting cables crimped to the lampholder:

Insulation	T in °C	Conduct.	Available sections and tensions			
			0,50 mm ²	0,75 mm ²	1,00 mm²	1,50 mm ²
Silicone Single insulation	180	CuSn	•	•		
Silicone+glass-braid Single insulation	180	CuSn	•	•		
PTFE Single insulation	180	CuSn	•	•	•	
PTFE Single insulation	250	CuNi	•	•	•	
PTFE+PTFE Double insulation	250	CuNi	•	•	•	
PTFE+PFA Double insulation	250	CuNi		•	•	
PTFE+PFA+PFA Triplo isolamento	250	CuNi		•		



▲ Reference plane





LAMPHOLDERS FOR DISCHARGE LAMPS

A70



Lampholder whose creepage and clearance distances allow the use in class II fixtures with pulse peak voltage up to 2,5kV,

- or with working voltage up to 300V in applications foreseen for the overvoltage category II,
- or with working voltage up to 250V in applications foreseen for the overvoltage category III,

if connected with double or triple insulated cables (ref. standard EN 60598.1).

Solid fixing steel structure, independent from the body, which allows to carry out quick and safe fixing of the lampholder. This solves the problem of the easy breaking, during the fixing process, of the existing lampholders.

- Steatite body (not produced in Europe).
 External envelope in black LCP.
 Contacts in special silver-plated alloy.
- Glow wire 960° C
- Weight of the lampholder in standard execution (with cables L = 25 cm): 11 g.

• Instructions to fix the lampholder on structures: snap-in fixing on the support bracket inserted in the accessories presented in the following pages.



PATENTED

Lampholder: PGJ5

Rated voltage: 500 V
Rated current: 2 A
Impulse voltage: 2,5 kV
Working temperature: T 240°C

Connected cables

working temperature: T 105°÷ 250°C

In conformity to the standards: **UL 496**

CSA 22.2 N.43

Approval marks: **cURus**

Single-conductor, flexible cables connected to the lampholder:

·							
Insulation	T in °C	Conduct.	Available voltages and AWG				
modiation			300V	600V	18AWG		
Silicone Single insulation	200	CuSn		•	•		
PTFE Single insulation	250	CuNi		•	•		
PTFE+PFA Double insulation	250	CuNi		•	•		

Attention: in the end product the cables connected to this lampholder should not be accessible during the normal replacement operations of the lamp (if accessible a cord-grip device should be provided).







2004



PATENTED

Lampholder: PGJ5

500 V Rated voltage: Impulse voltage: 2,5 kV Rated current: 2 A T 260°C Working temperature:

Connected cables


working temperature: T 105°÷ 250°C

Overvoltage category: Ш Protection degree (IP): **IP20** In conformity to the standards: EN 60838-1

In conformity to the requirements

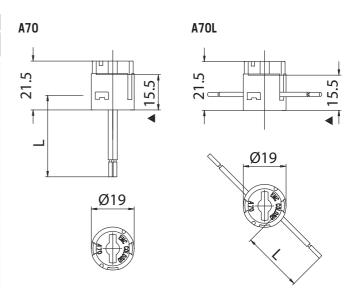
of the directive: 2014/35/EU CQC

Approval marks:



Single-conductor, flexible connecting cables crimped to the lampholder:

Insulation	T in °C	Conduct.	Available sections and tensions			
			0,50 mm ²	0,75 mm ²	1,00 mm ²	1,50 mm ²
Silicone Single insulation	180	CuSn	•	•		
Silicone+glass-braid Single insulation	180	CuSn	•	•		
PTFE Single insulation	180	CuSn	•	•	•	
PTFE Single insulation	250	CuNi	•	•	•	
PTFE+PTFE Double insulation	250	CuNi	•	•	•	
PTFE+PFA Double insulation	250	CuNi		•	•	
PTFE+PFA+PFA Triplo isolamento	250	CuNi		•		



▲ Reference plane







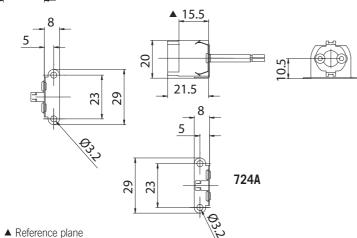




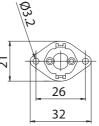


725

21.5 Double



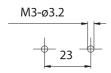
0.5 21.5 415.5



▲ Reference plane

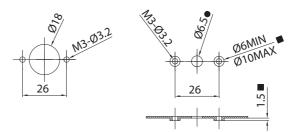
Double insulation

- **724:** 90° bracket, for lampholders A70-, in nickel-plated iron, with fixing holes diameter 3,2 mm, with 23 mm center distance, turned towards the cables.
- **724A:** 90° bracket, in nickel-plated iron, with fixing holes diameter 3,2 mm with 23 mm center distance, turned towards the lampholder.
- Weight: 3 g.
- Instructions to fix the lampholder on structures.



- Bracket fixing by holes diameter 3,2 mm with center distance 23 mm.
- Snap-in fixing to the lampholders.

- **725:** plate bracket, for lampholders A70-, in nickel-plated iron, with fixing holes diameter 3,2 mm with center distance 26 mm.
- Weight: 2 g.
- Instructions to fix the lampholder on structures.



Suggested minimum dimension (if necessary)

● for cables passage

■ for fixing columns

- Bracket fixing by holes diameter 3,2 mm with center distance 26 mm.
- Snap-in fixing to the lampholders.









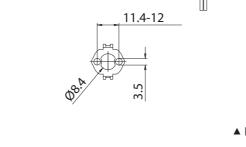
Double insulation

Ø19

Ø19 Ø6.5 M10x1 CH12

▲ Reference plane ■ Thread depth

720: female nipple, for lampholders A70-, in nickel-plated brass, with threaded hole M10 x1.

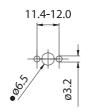


▲ Reference plane

719: support bracket, for lampholders A70-, in steel, with fixing slotted holes diameter 3,5 mm with center distance $11,4 \div 12,0$ mm.

Available screws M3 x 8 mm with rounded hexagonal head, diameter 5,7 mm, key 2 mm, in white zinc-plated steel (art. 536).

- Weight: 0,5 g.
- Instructions to fix the lampholder on structures.



- Suggested minimum dimension for cables passage (if necessary)
- Bracket fixing by holes diameter 3,2 mm with center distance $11,4 \div 12,0 \text{ mm}.$
 - Snap-in fixing to the lampholders.
- Fixing of the adapter by threaded nipples.
- Snap-in fixing to the lampholders.

• Weight: 7 g.